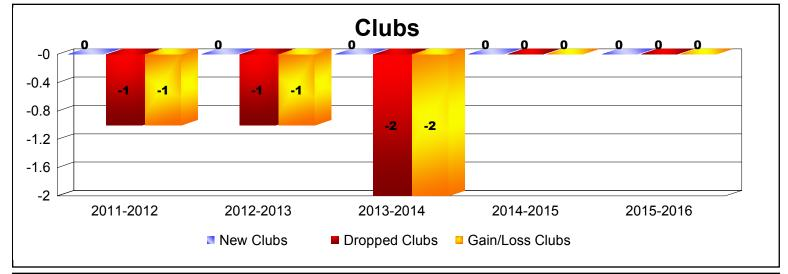
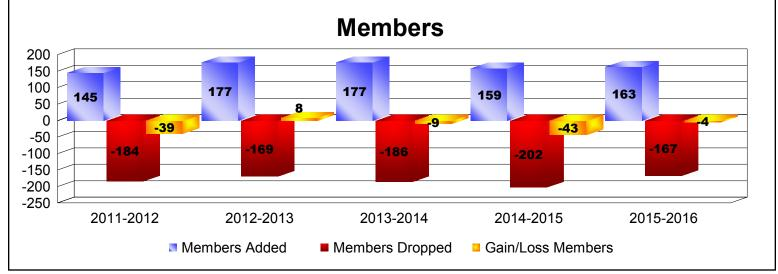
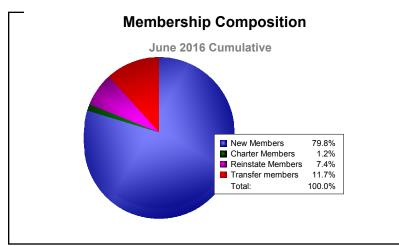
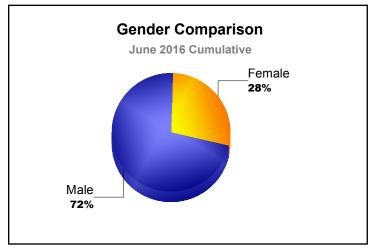
District 201V3 As of June 2016 Cumulative

Year	New Clubs	Dropped Clubs	Gain/ Loss Clubs	New Members	Charter Members	Reinstate Members	Transfer Members	Total Member Added	Total Members Dropped	Gain/ Loss Members
2011-2012	0	-1	-1	128	0	5	12	145	-184	-39
2012-2013	0	-1	-1	146	3	10	18	177	-169	8
2013-2014	0	-2	-2	149	1	5	22	177	-186	-9
2014-2015	0	0	0	124	2	7	26	159	-202	-43
2015-2016	0	0	0	130	2	12	19	163	-167	-4
Average	0	-1	-1	135	2	8	19	164	-182	-17









MBR0065 Page 1 of 1 9/15/2016 10:43:03AM